

To guests who have purchased or plan to purchase a Park ticket

Download Tokyo Disney Resort App in advance



To enjoy some experiences at the Park, Tokyo Disney Resort App will be required. Please make sure to download the App and complete your registration in advance. By scanning the code on your ticket with the App in advance, you will be able to use the App as soon as you enter the Park. On your day of visit, please also make sure that you have the ticket that you scanned (which you have received in a PDF format) displayed on your smartphone.

iOS: https://apps.apple.com/app/id1313147771

Android:

https://play.google.com/store/apps/details?id=jp.tokyodisneyresort.portalapp&hl=en

Using the app while you are at the Parks





- Apply for an Entry Request and obtain a Standby Pass
- Required for certain experiences.
- Purchase Disney Premier Access
- This service, available for a fee, allows guests to select designated times to enjoy certain experiences such as attractions and shows.
- Check the wait times for attractions and restaurants
- Check the starting times for shows, parades, and more

■ Check the Park map

The Park map will show your current location, so you can make plans on where to go next.

- Find out how to enjoy attractions, parades, and shows from below: https://www.tokyodisneyresort.jp/en/tdr/guide/app_service.html
- Wi-Fi is limited to the area around the Park Main Entrance. Therefore, guests are requested to secure their own internet connection when at Tokyo Disney Resort.
 - Last updated: August 25, 2023 © Disney

Three useful features on the Tokyo Disney Resort. App to enjoy your day at the Parks even more! 🖈

Download the Tokyo Disney Resort App!









Enjoy select experiences with a reduced wait time.

Please select your time to experience the attraction when purchasing Disney Premier Access.



Enjoy parades and shows from a designated viewing



Priority Pass

ole from July 26, 2023 ate to be determine

The daily number of 40th Anniversary Priority Passes available is limited.











Enjoy select experiences with a reduced wait time.

Entry Request

Entry Request is required to view certain shows.

With a successful Entry Request, you will be able to enjoy the experience at the designated time displayed on the App.

Tokyo Disneyland	

Premier Access



• Enchanted Tale of Beauty and the Beast

Eligible attractions

- The Happy Ride with Baymax
- Splash Mountain

- Eligible parades/shows
- Disney Harmony in Color Tokyo Disneyland Electrical Parade Dreamlights
- Minnie @Funderland From January 10 to March 19, 2024
- Quacky Celebration ★ Donald the Legend! From April 9 to June 30, 2024





Priority Pass



- Star Tours: The Adventures Continue
- Space Mountain
- Buzz Lightyear's Astro Blasters
- Big Thunder Mountain
- Pooh's Hunny Hunt
- Haunted Mansion • Monsters, Inc. Ride & Go Seek!

None



Entry Request



None

Eligible attractions

- Club Mouse Beat
- Mickey's Magical Music World
- Jamboree Mickey! Let's Dance!

TOKYO DISNEPSEA

- Soaring: Fantastic Flight
- Toy Story Mania! Tower of Terror
- Journey to the Center of the Earth

Eligible parades/shows



Disney **Premier Access**



• Indiana Jones® Adventure: Temple of the Crystal Skull
• 20,000 Leagues Under the Sea

- - Turtle Talk • Nemo & Friends SeaRider
 - The Magic Lamp Theater
 - Raging Spirits

None

• Believe! Sea of Dreams



Tokyo Disney Resort 40th Anniversary **Priority Pass**





Entry Request



None

• Big Band Beat: A Special Treat

• Jamboree Mickey! Let's Dance!

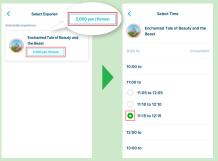


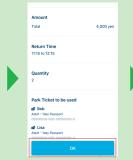
Disney Premier Access

Note: A credit card is required to make purchases in the App.











5. Check payment method and other details, and tap "OK."

6. When it's time to use Disney Premier Access, tap "Display code"

1. Tap "Disney Premier Access"

2. Select the Park tickets for 3. Select experience all members of your party.

If tickets are not displayed, please scan the code on your ticket.

4. Select time

After purchase, details will appear under "My Plan" on the App.



Tokyo Disney Resort 40th Anniversary

Priority Pass

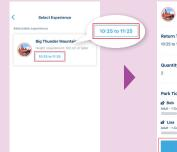


1. Tap "40th Anniversary Priority Pass"



2. Select the Park tickets for all members of your party.

If tickets are not displayed, please scan the code on your ticket.



3. Select experience



4. Check the details and tap "Issue." After confirmation, details will appear under "My Plan" on the App.



5. When it's time to use the 40th Anniversary Priority Pass, tap "Display code"

Note: Entry Request is limited to one per day for each venue.



Entry Request



1. Tap "Entry Request"



2. Select the Park tickets for all members of your party.

If tickets are not displayed, please scan the code on your ticket.



3. Select experience



4. Select time



5. Check details, and tap "Request"



V

If your request has been accepted. the timeframe to enter the venue for the experience you selected will be displayed.



7. When it's time to use Entry Request, tap "Display code"

If you do not have the Tokyo Disney Resort App

Disney Premier Access

Quantity to be issued

Guests can purchase Disney Premier Access at Main Street House in Tokyo Disneyland, or at Guest Relations in Tokyo DisneySea. These locations also accept payment methods other than credit cards.

A Cast Member at each eligible experience can make an Entry Request on your behalf. For more information, please contact a Cast

Tokyo Disney Resort 40th Anniversary **Priority Pass**

A Cast Member at the attraction you wish to experience can issue a 40th Anniversary Priority Pass.

Entry Request

Member at the experiences you are interested in.